



CHINA STAR FOOD GROUP LIMITED

CORPORATION PRESENTATION

DISCLAIMER

MPORTANT: You must read the following disclaimer before continuing. This presentation (the "Presentation") has been prepared by China Star Food Group Limited ("CSFG" or the "Company") solely for confidential use. This Presentation is not to be reproduced, distributed or provided to any other person or used for any other purposes in whole or in part. Neither this Presentation nor any of its contents may be disclosed or used for any other purpose without the prior written consent of CSFG. No representation or warranty, express or implied, of any nature is given as to, and no reliance should be placed on, the fairness, correctness, accuracy or completeness of the information or opinions contained in this Presentation.

This Presentation is for information and discussion purposes only and does not constitute or form any part of and should not be construed as an offer or invitation or recommendation to purchase or subscribe for the Company's securities. Nothing in this Presentation should be considered as a solicitation, offer or invitation in any place where, or to any person to whom, it would not be lawful to make such an offer or invitation. Nor anything contained herein shall form the basis of, nor can it be relied on in connection with, or act as an inducement to enter into any contract or commitment whatsoever. The information, opinions and estimates in this Presentation are not directed at, or intended for distribution to or use by, any person or entity in any jurisdiction where doing so would be contrary to law or regulation or which would subject CSFG to any additional registration or licensing requirement within such jurisdiction.

This Presentation is supplemental to and should be viewed in conjunction with, and is incomplete without reference to, the oral briefing provided by CSFG and the circular to shareholders of the Company dated 26 June 2015 (the "Circular").

The contents of this Presentation are not to be construed as financial, legal, business, investment or tax advice. CSFG, its officers and directors of the Company shall not have any liability or responsibility whatsoever (in negligence, for misrepresentation, in tort, under contract, or otherwise) for any loss howsoever arising from use or reliance on this Presentation.

The information contained in this Presentation is being delivered for informational purposes only. Although the information contained in this Presentation, or on which this Presentation is based, has been obtained from sources which CSFG believe to be reliable, it has not been independently verified, may not contain all material information concerning CSFG and its subsidiaries, is subject to change and/or updates without notice, and may be incomplete or condensed. CSFG does not make any representation or warranty, express or implied, as to the accuracy or completeness of such information.

Nothing contained in this Presentation is a promise or a representation of the future of CSFG and its subsidiaries as to the achievement or reasonableness of any future projections, estimates, management targets or prospects, if any. This Presentation contains certain forward-looking statements with respect to the financial condition, results of operations and business of CSFG and its subsidiaries and certain of the plans and objectives of the management of CSFG and its subsidiaries. Such forward-looking statements involve known and unknown risks, uncertainties and other factors which may cause the actual results or performance of CSFG and its subsidiaries to be materially different from any future results or performance expressed or implied by such forward-looking statements. Such forward-looking statements were made based on assumptions regarding the present and future business strategies of CSFG and its subsidiaries and the political and economic environment in which CSFG and its subsidiaries will operate in the future. There can be no assurance that future results or events will be consistent with any such forward-looking statement, opinion, estimate or projection. Reliance should not be placed on these forward-looking statements, which reflect the view of the management of CSFG and its subsidiaries as of the date of this Presentation.

In providing this Presentation, CSFG does not undertake to update the information contained in this Presentation or to correct any inaccuracies therein which may become apparent.

By attending this Presentation or by accepting a copy of the slides presented, you agree to be bound by the above disclaimer.

AGENDA

Business Overview

Financial Highlights

Competitive Strengths

Industry Outlook

Future Plans

BUSINESS REVIEW

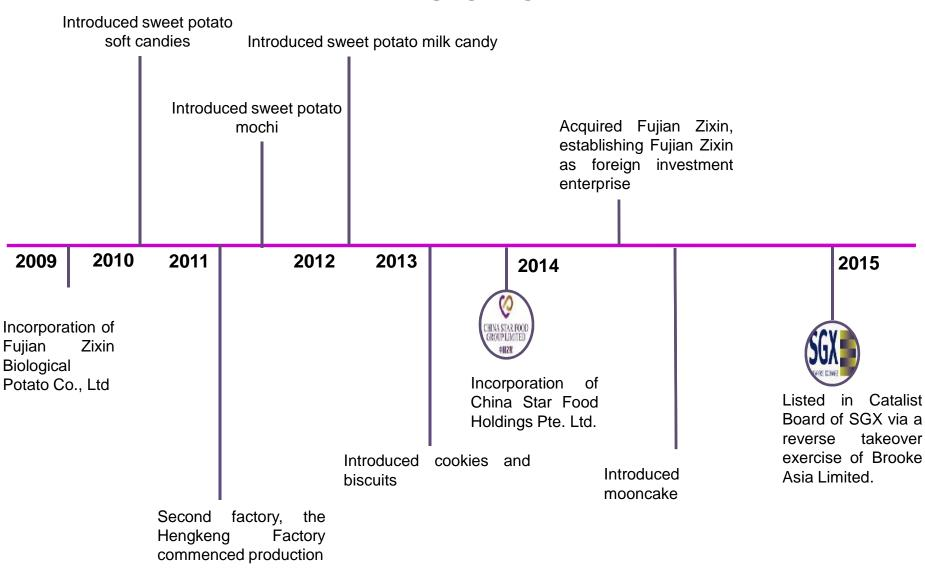


CORPORATE PROFILE

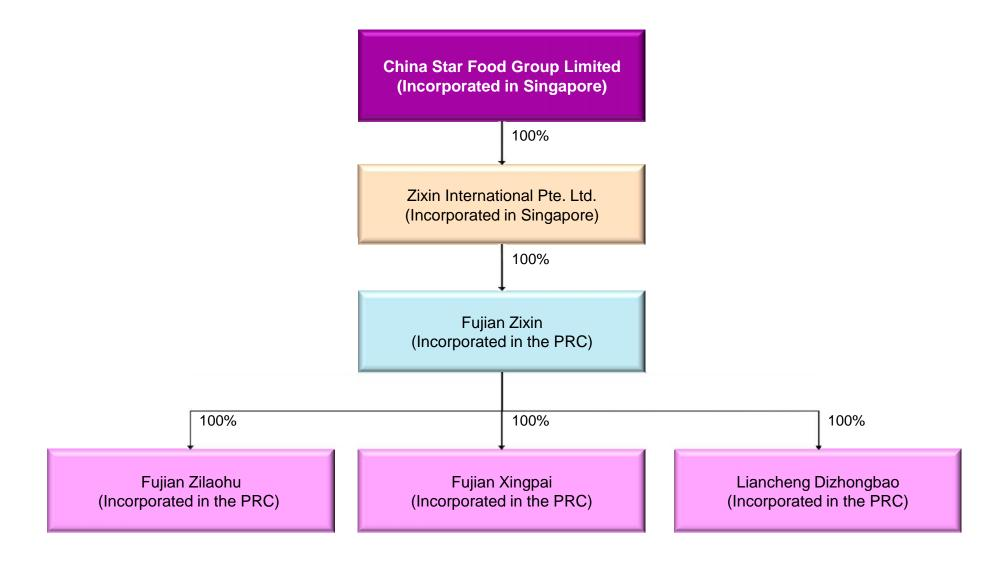
- The Group is engaged in the production and sale of sweet potato snack food products processed from purple and orangefleshed sweet potatoes across the People's Republic of China ("PRC").
- The Group is based in Liancheng county of Fujian province.
- The Group sells its sweet potato snack food products to more than 300 distributors and wholesalers, who in turn distribute the sweet potato snack food products, through e-commerce portals, supermarkets, petrol kiosks, convenience stores and specialty stores throughout the PRC.



MILESTONES



GROUP STRUCTURE



BOARD OF DIRECTORS



Mr Liang Chengwang, Executive Chairman and Chief Executive Director

- Responsible for formulating and implementing the development strategy and annual business plans of the Group
- He was the founder of Fujian Zixin Biological Potato Co., Ltd. and had previously been engaged in the sweet potato food products business as a general manager of Liancheng Tianhe Food Factory
- Graduated from Open University of Fujian with a Bachelor of Accounting and Finance



Ms Huang Lu, Non-Executive Director

- Assists the Group primarily with investor relations and financing matters
- She is also a Director of Sino Renewal Energy Investment Pte. Ltd., a company engaged in investing in shares listed in Singapore and Hong Kong
- Graduated from North China Electric Power University with a Bachelor of Management (Accounting)



Mr Koh Eng Kheng Victor, Lead Independent Director, Chairman Audit Committee

- Has over 25 years of experience with Asia ex-Japan equity markets
- Has been with AIG Global Investment corporation (Singapore) Ltd. for 18 years
- He is a Chartered Financial Analyst and a member of CFA Society Singapore



Mr Lim Teck Chai, Danny, Independent Director

- Has wide range of experience in acquisitions, investment, takeovers, IPO and restructurings
- Currently, he is an equity partner at Rajah & Tann Singapore LLP
- Graduated with a Master in Science (Applied Finance) from Nanyang Technological University in 2006
- He is a member of the Law Society of Singapore and the Singapore Academy of Law

KEY MANAGEMENT

Mr Yeo Choon Tat, Deputy Chief Executive Officer

- Responsible for smooth running of Singapore office and execute relevant tasks including but not limited to overseas business development, fund raising activities, M&A and maintain good corporate governance practice etc
- Has more than 30 years of regional experience in senior management roles for multi-national corporations across diverse industries. His past principle appointment includes, inter alia, Vice President (Finance & Asia Pacific Operations), Creative Technology Ltd.; Senior vice President (Head of Greater China Investment), Vertex Management Pte. Ltd.; Chief Operating Officer, Jolimark Holdings Ltd. Hong Kong and, Executive Director of ASA Holding Ltd. Singapore.
- Graduated from University of Singapore with a Bachelor of Accountancy
- He is also a fellow member of the Institute of Singapore Chartered Accountants (FCA), CPA Australia (FCPA Australia) and ACCA U.K. (FCCA)

Mr Chan Siew Kit, Chief Financial Officer

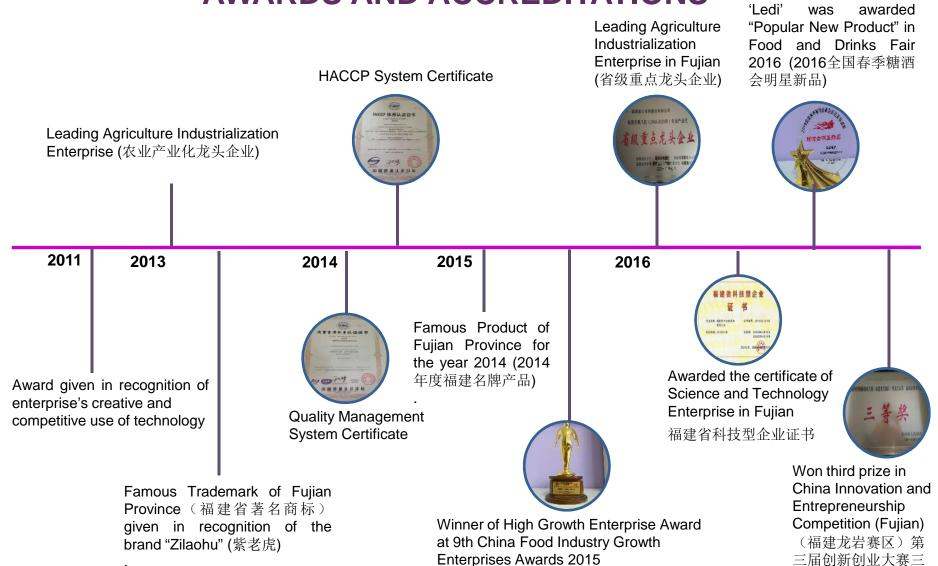
- Supervises the Group's financial reporting, management of the finance team, compliance with listing and regulatory requirements, and review of internal controls
- Possesses more than 10 years of accounting experience
- Graduated with an Advanced Diploma in Commerce (Financial Accounting) from Tunku Abdul Rahman College, Malaysia
- He is a member of the Association of Chartered Certified Accountants

Mr Xu Jianping, Vice General Manager (Sales)

- Planning of sales policies and strategy, managing and allocating department targets for the sales department, and training of the sales department
- Prior joining the Group, he was the General Manager of Jinjiang Quanwang Paper Company
- Graduated with a Bachelor of Business Administration from Fujian Radio and Television University

等奖)

AWARDS AND ACCREDITATIONS



(2015年第九届中国食品产业-

年度最具成长性企业)

RANGE OF PRODUCTS

ROASTED SWEET POTATO NUTS (甘薯果仁食品)



SWEET POTATO PASTRIES (甘薯糕点食品)



6 main categories



(甘薯烘焙食品)

SWEET POTATO BAKED GOODS



Own brands, including:

- "Starpie" (星派),
- "Ledi" (乐地/乐第),
- "Delijia" (德丽佳) and
- "Zilaohu" (紫老虎)

SWEET POTATO CANDIES (甘薯糖果食品)





SWEET POTATO PRESERVED FOODS (甘薯蜜饯食品)



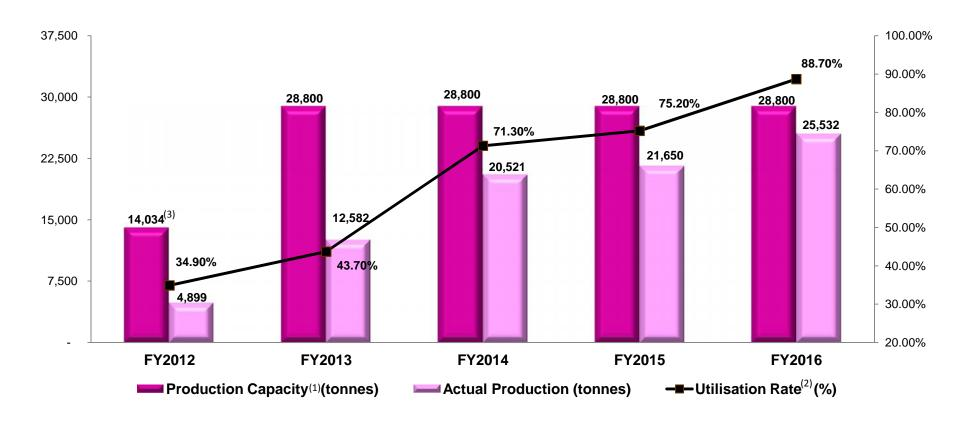


SWEET POTATO CRISPS (甘薯果酥食品)



PRODUCTION AND UTILISATION RATES

The Group's production facilities comprise the Hengming factory and the Hengkeng factory located in Liancheng county of Fujian province.



Notes:

- (1) Based on the assumption that (i) each factory operates for 24 hours each day, for 300 operational days per year; and (ii) factory equipment is utilised at 80% efficiency.
- (2) Calculated based on the actual production divided by the production capacity.
- (3) Comprising of (i) the full-year production capacity of 9,090 tonnes from the Hengming Factory; and (ii) production capacity of 4,944 tonnes from operation of the Hengkeng Factory from December 2011 to 31 March 2012.

NUMBER OF DISTRIBUTORS IN EACH PROVINCE

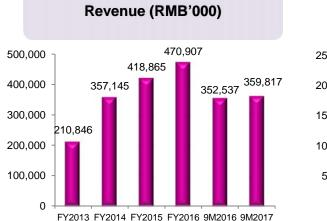
	No. of distributors					
	FY2012	FY2013	FY2014	FY2015	FY2016	
Fujian	70	90	87	86	80	
Shandong	35	44	40	44	44	
Guangdong	30	35	28	30	39	
Zhejiang	15	25	26	27	31	
Jiangsu	11	26	32	31	27	
Liaoning	10	16	18	16	13	
Hunan	16	14	16	14	11	
Jilin	10	13	11	11	14	
Guangxi	17	21	20	20	21	
Other provinces	68	97	95	99	111	
Total	282	381	373	378	391	

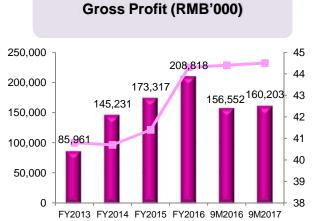
FINANCIAL HIGHLIGHTS

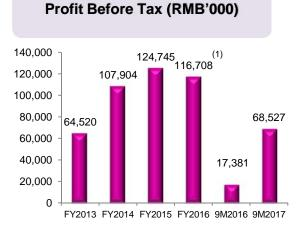
PERFORMANCE SUMMARY

	3 months ended		Increase/ (Decrease)	9 months ended		Increase/ (Decrease)
RMB ('000)	3QFY2017	3QFY2016	%	9MFY2017	9MFY2016	%
Revenue	122,575	131,438	(6.7)	359,817	352,537	2.1
Gross profit	53,975	58,161	(7.2)	160,203	156,562	2.3
Marketing and distribution costs	(32,924)	(17,401)	89.2	(69,695)	(38,707)	80.1
Administrative expenses	(6,966)	(19,436)	(64.2)	(22,468)	(30,981)	(27.5)
Finance costs	(150)	(230)	(34.8)	(583)	(808)	(27.8)
Net profit	12,124	16,915	(28.3)	50,999	(5,955)	n.m
EPS (RMB cents/share)	4.72	8.02	(41.2)	19.98	(2.82)	n.m

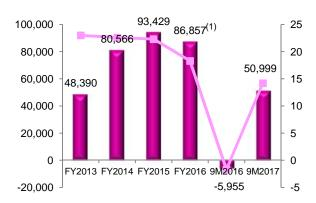
FINANCIAL PERFORMANCE



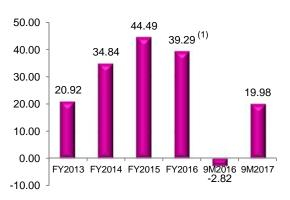




Profit After Tax (RMB'000)



Earnings Per Share (RMB cents)



(1) For comparable purposes, the calculation of net asset value per share and net tangible asset per share for FY2016 is excluding one-off RTO expenses and goodwill written off of RMB70,554,000

FY2015

FY2016

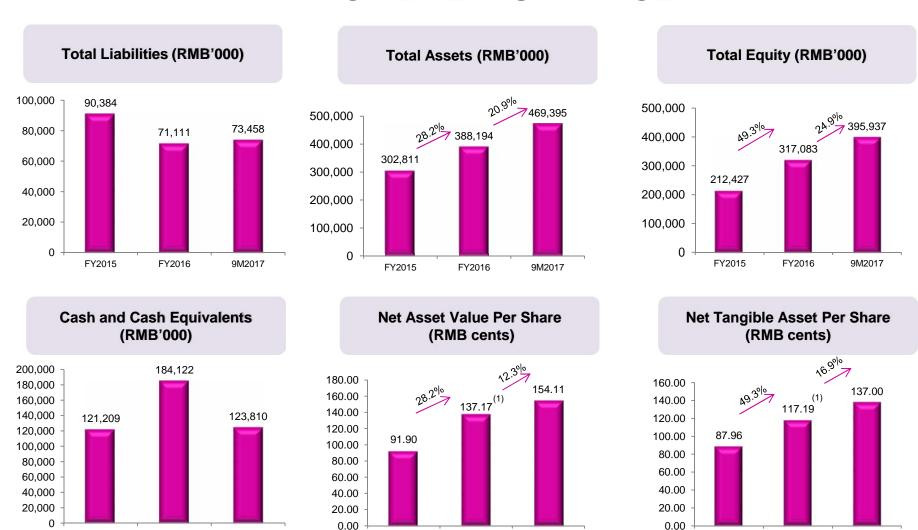
9M2017

FY2015

FY2016

9M2017

FINANCIAL PERFORMANCE



FY2016

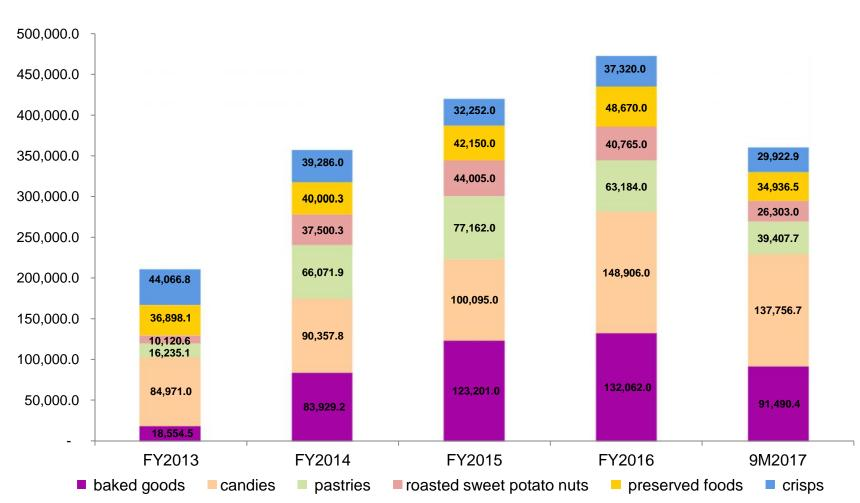
9M2017

FY2015

⁽¹⁾ For comparable purposes, the calculation of net asset value per share and net tangible asset per share for FY2016 is excluding one-off RTO expenses and goodwill written off of RMB70,554,000

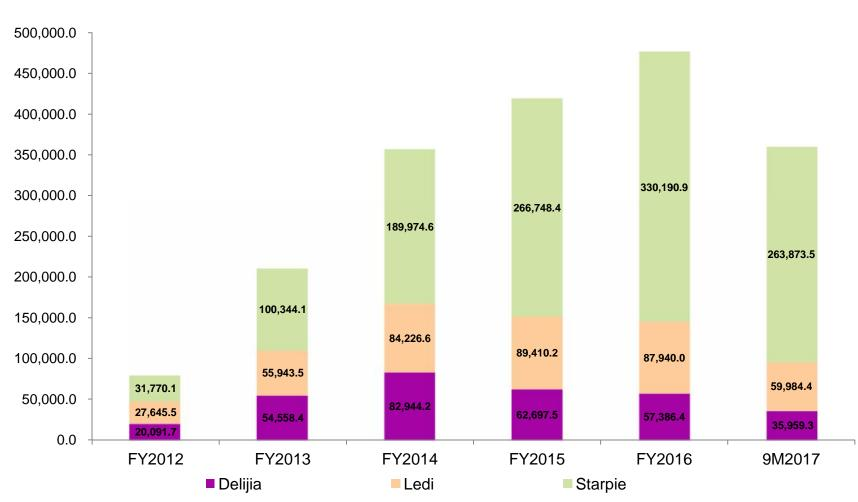
REVENUE BY PRODUCTS





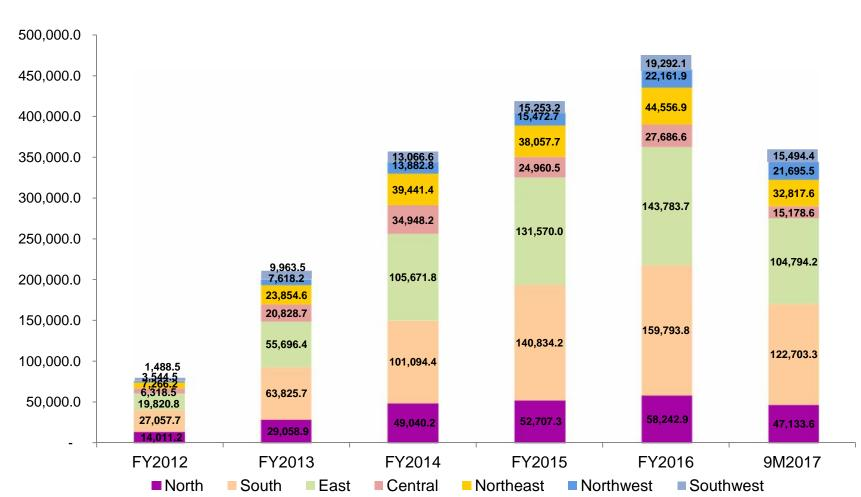
REVENUE BY BRANDS





REVENUE BY REGIONS

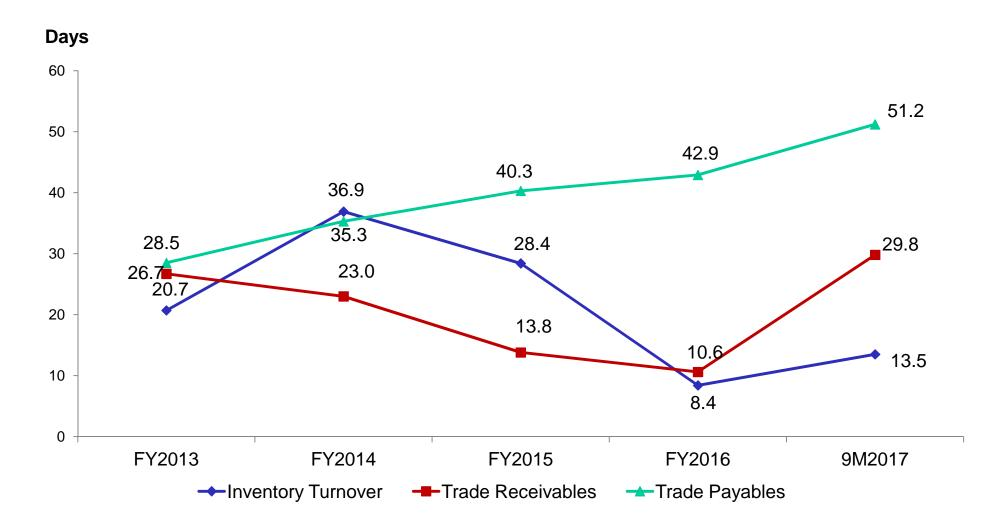




CASH FLOW

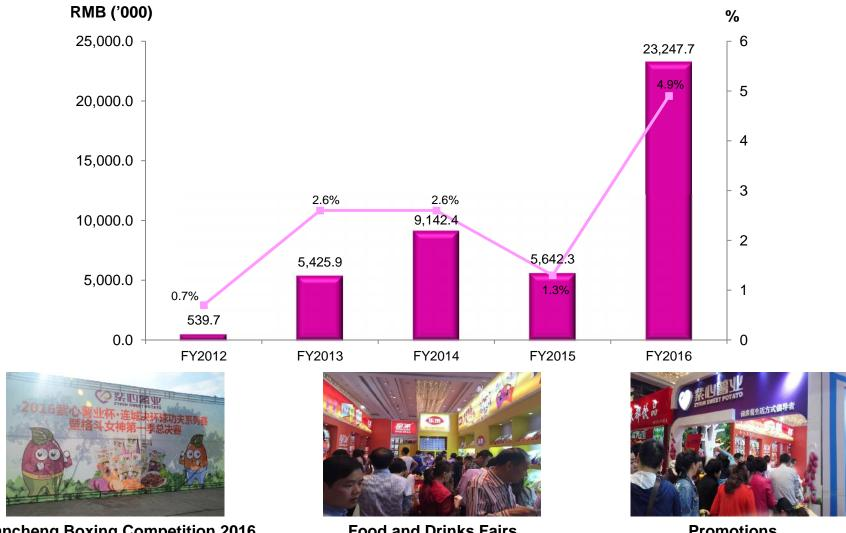
S\$'000	FY2015	FY2016	9M2017
Net cash flows from in operating activities (RMB'000)	151,679	82,793	(188)
Net cash flows used in investing activities (RMB'000)	(101,066)	(28,914)	(87,140)
Net cash flows from financing activities (RMB'000)	6,417	9,034	27,016
Cash and cash equivalent at end of period (RMB'000)	121,209	184,122	123,810

TURNOVER DAYS



A&P EXPENSES

A&P and A&P as a percentage of sales



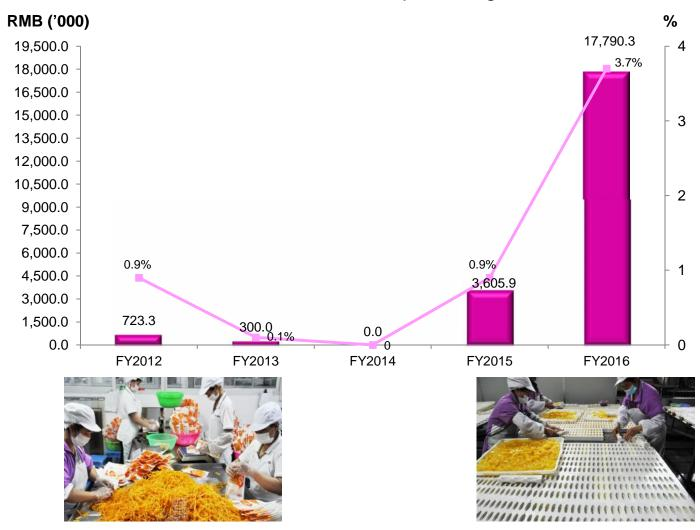
Liancheng Boxing Competition 2016

Food and Drinks Fairs

Promotions

R&D EXPENSES

R&D and R&D as a percentage of sales



PEER COMPARISON

		Market Capitalization (SGD Million)	Last Price (in terms of local currency)	Current Ratio	EPS	P/E	P/B
SGX (SGD)							
CHINA STAR FOOD	CSFG SP EQUITY	43.55	0.19	3.28	0.07	2.34	0.61
CHINA MINZHONG	MINZ SP EQUITY	N.A	N.A	3.27	0.20	N.A	N.A
YAMADA GREEN RESOURCES	YGR SP EQUITY	89.28	0.51	11.21	0.24	9.40	0.43
SINO GRANDNESS	SFGI SP EQUITY	218.84	0.33	1.13	0.31	1.84	0.42
HONG KONG (HKD)							
LABIXIAOXIN SNACKS	1262 HK EQUITY	145.27	0.60	1.23	-0.30	N.A	0.45
LABIAIAOAIN SINACKS	1202 TIK EQUIT I	145.27	0.00	1.23	-0.30	IN.A	0.45
JIASHILI GROUP	1285 HK EQUITY	201.11	2.66	3.24	0.25	8.83	1.72
FOUR SEAS MERCHANTILE	374 HK EQUITY	279.32	3.99	1.40	0.12	38.42	1.14
CHINA (RMB)							
QIAQIA FOOD	002557 CH EQUITY	1650.73	15.83	1.93	0.72	21.59	2.80
HAOXIANGNI JUJEBE	002582 CH EQUITY	1674.76	31.58	2.30	-0.02	N.A	2.58

Source: Bloomberg as at 3 February 2017



COMPETITUE STRENGTHS



One of the industry leaders in implementing a multichannel marketing and distribution model



Well-established product brand portfolio



Strong R&D capabilities with innovative product roadmap and production process



Experienced management team




Better quality control on the production process in accordance with the requirements of HACCP certificate

INDUSTRY OUTLOOK

INCREASING DEMAND FOR HEALTHY FOOD

- Increasing health consciousness among Chinese consumers
 - Estimated annual sales growth of sweet potato snacks has averaged at approximately 20-40%, with a minimum growth of 20% in the next three years till 2019.
 - More than 50% of people prefer organic and nutritious foods to ice cream and fast food
- Sweet potato offers a healthy and rich source of nutrients
 - Sweet potato, of which the orange-coloured flesh varieties are the most common, is rich in (CSPI) in the United States highly recommended sweet potato as the most nutritious food.

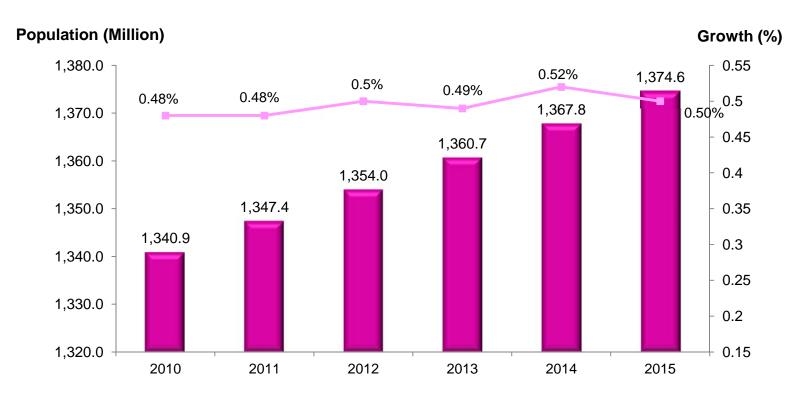
 Sweet potatoes are rich in dietary fibre, sugars, vitamins, minerals and other essential nutrients, as compared to common vegetables.



INCREASING DEMAND FOR HEALTHY FOOD

1.4 billion potential market size in China

Population and population growth rate in the PRC (2010-2015)



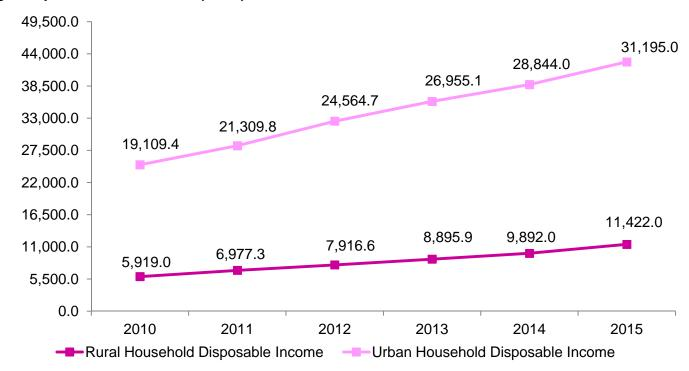
Source: National Bureau of Statistics of China

INCREASING DEMAND FOR HEALTHY FOOD

- Rising Disposable Income and Standard of Living
 - Disposable incomes and net incomes of both urban and rural households experienced double-digit CAGRs of 10.3% and 14.1% respectively from 2010 to 2015.

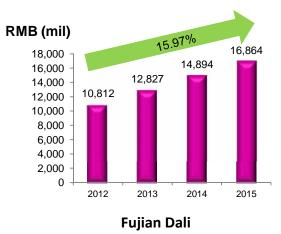
Rising disposable income for rural and urban households (2010-2015)

Average Disposable/Net Income (RMB)

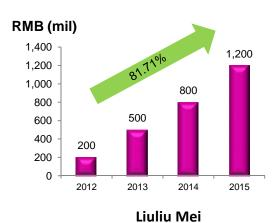


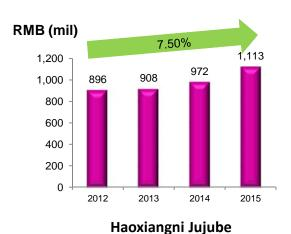
CASE STUDY

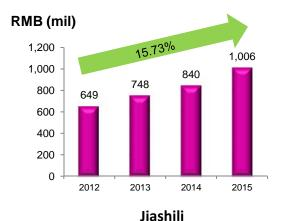
- According to Euromonitor, the market size of snack food industry in China is RMB62.49 billion in 2010, while the market size has grown significantly 10.51% to RMB102.97 billion in 2015.
- With the rising disposable income in China, the snack food industry in China is propelled to grow very rapidly.

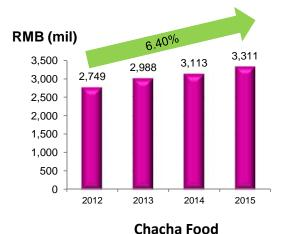












FUNDS THAT INVESTED IN CHINA SNACK FOOD INDUSTRY









FUTURE PLANS



FUTURE PLANS

Increase production capacity to support larger sales volume

- The Group has constructed a new factory on a 13,910 sq m plot of land in the Liancheng Industrial Park, Food Processing Area.
- Construction of another new production facility on a 55,733.36 sq m plot of land at Liancheng Industrial Park, Food Processing Area is being planned.
- These new factories will be equipped to produce the frozen sweet potato fries.



Completed factory of Fujian Zilaohu in Liancheng Industrial Park, Food Processing Area will be operational by end of March 2017.





New production facility in Liancheng Industrial Park, Food Processing Area

FUTURE PLANS

- Sell products directly to the consumer by establishing its own retail stores
 - Establish through a franchise model
 - Rental and labours costs are borne by franchisee
 - Has opened distribution stores including:-
 - ❖ Yiwu, Hefei, Shenyang, Jinan, Shenzhen, Xi'an
 - Target to open 20-30 retail stores in 2017
 - ◆ 1st franchise retail store opened at Fujian Changting



Yiwu



Hefei



Shenyang



Jinan



Shenzhen



Xi'an

FUTURE PLANS

- Expand customer base and geographical coverage by exporting into overseas markets
- Develop new products to meet a wider variety of consumer needs
- Increase existing marketing efforts and e-commerce channels
- Secure greater supply of sweet potato raw materials through cooperation with province level agriculture cooperatives





NEW PRODUCTS IN THE PIPELINE



Rice cake



Baked sweet potato with cheese



Jelly



Fried dough twist



Japanese-styled mochi



Batter biscuit



Sweet potato stick



Nougat



Frozen sweet potato



Honey baked sweet potato

THE END



